Freshmen

45 SAU Freshmen

601

Top 50% of Institutions

'06

'06 '09 '12

'09

'12

Seniors

'12

12

Top 50% of Institutions

NSSE Benchmark

Level of Academic Challenge

How challenging is your institution's intellectual and creative work?

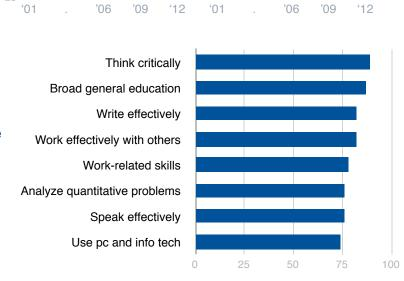
Active & Collaborative Learning

Are students actively involved in learning, individually and working with others?

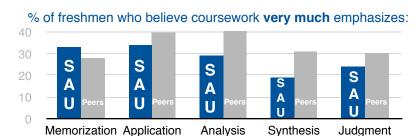
Enriching Educational Experiences

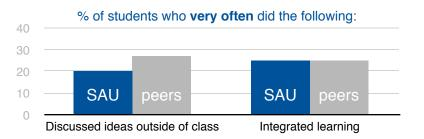
Do students take advantage of complementary learning opportunities?

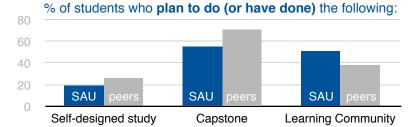
Percentage of students who believe St. Ambrose contributed quite a bit or very much to their ability to:

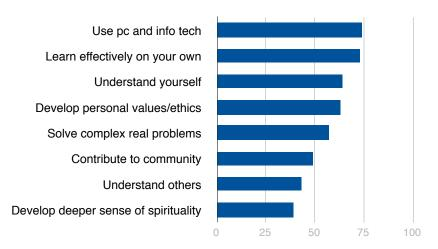


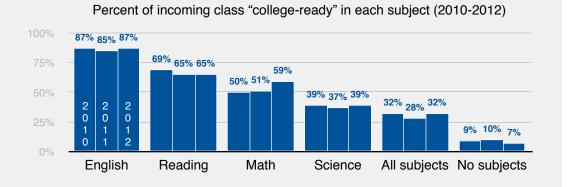
Item-level results





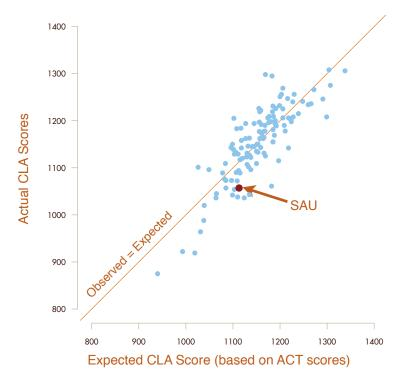






Collegiate Learning Assessment	Compared to expectations based on their ACT scores, 95 SAU seniors ⁽¹⁾ performed:	Value-added percentile rank ⁽³⁾
Total CLA Score	Below expectations ⁽²⁾	12
Performance Task	Near expectations	19
Analytic Writing Task	Below expectations	7
Make-an-argument	Below expectations	13
Critique-an-argument	Below expectations	5

- (1) 95 seniors: 48% transfer students, 57% female, 30% STEM majors, 30% education majors, 25% Humanities majors, 15% Business majors
- (2) "Below expectations" suggests the gain in critical thinking skills was lower than what would be typically observed at schools testing students of similar entering academic ability
- (3) The percentage of 161 schools that SAU outperformed (in terms of increasing performance beyond what would be expected based on ACT scores)



Average CLA Subscores

