## SAU Student Engagement

2001-12 NSSE Results Response rates: 30%-38% Margin of error +/- 4%

## COMPONENT #1:

HOW ST. AMBROSE DEPLOYS ITS RESOURCES AND ORGANIZES LEARNING OPPORTUNITIES TO GET STUDENTS TO PARTICIPATE IN ACTIVITIES LINKED TO STUDENT LEARNING

90% of freshmen

83% of seniors

rate the quality of academic advising as either good or excellent

91% of freshmen

80% of seniors

believe SAU emphasizes spending significant amounts of time studying and on academic work

## Freshmen who plan to...

89% -- complete internship or clinical experience

87% -- community service or volunteer work

62% -- participate in a learning community

49% -- study abroad

33% -- work on research with faculty outside of class

COMPONENT #2:

THE AMOUNT OF TIME AND EFFORT STUDENTS PUT INTO THEIR STUDIES AND OTHER **EDUCATIONALLY PURPOSEFUL ACTIVITIES** 

69% of freshmen often asked questions

in class or contributed to class discussions.

17% often come to class without completing assignments

55% often worked very hard to meet expectations

65% spend 10+ hrs/week preparing for class

48% spend 10+ hrs/week relaxing

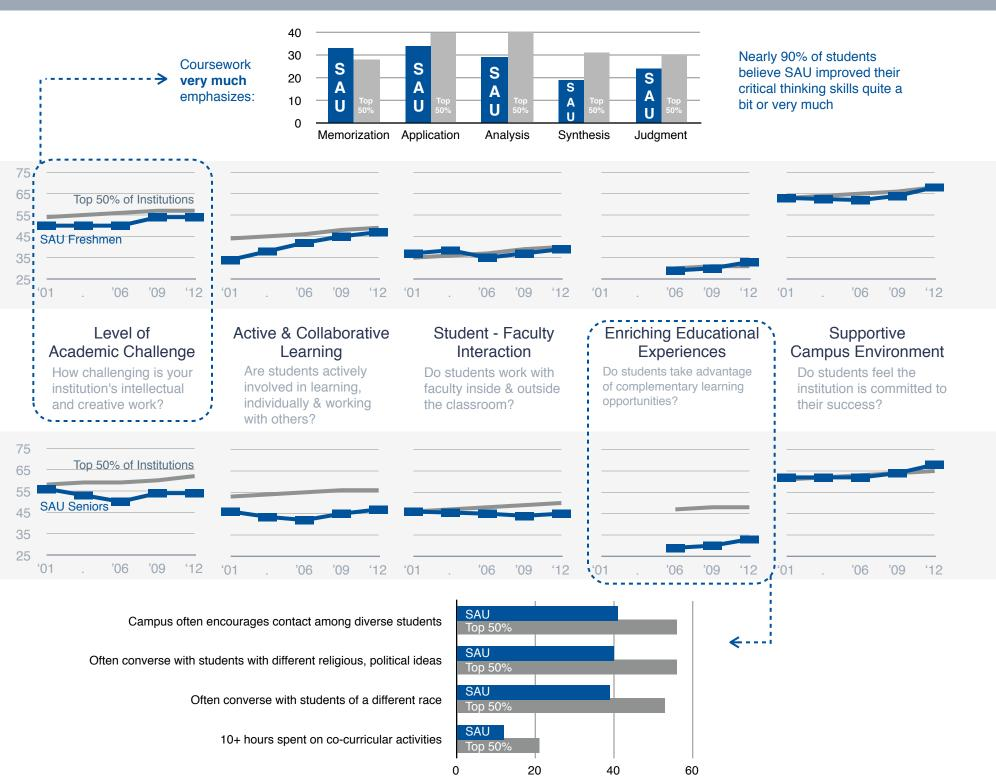
88% of freshmen rate their educational

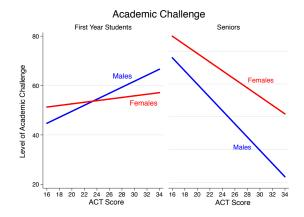
experience at SAU as good or excellent

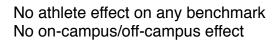
85% of freshmen would probably or

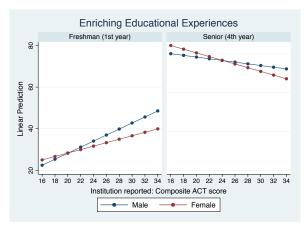
76% of seniors

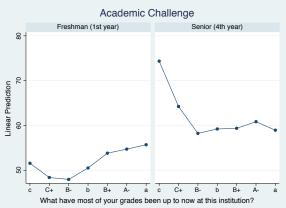
definitely choose SAU again, if they could start over again

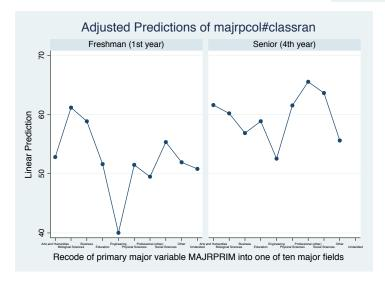


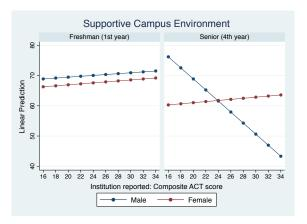


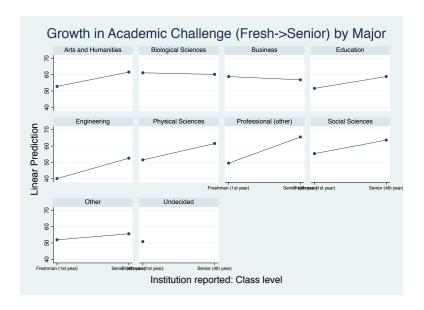


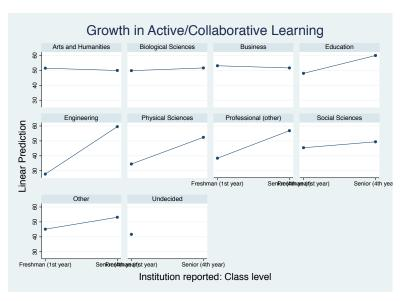


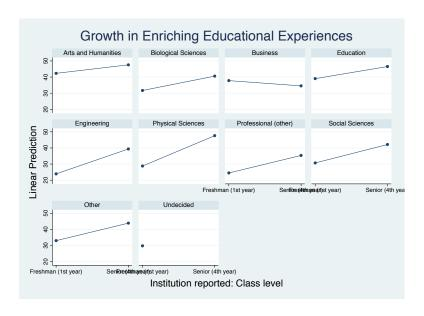












<--- COB lack of internships?